



GLA: 110,500 SF

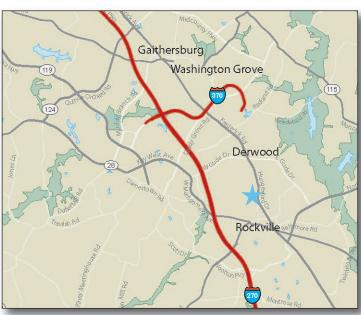
- Community center located on heavily traveled Route 355 (Rockville Pike)
- ► Center is located in affluent Montgomery County where the HH median income is \$117,345 and ranks as the 20th wealthiest county in the U.S. as published by the Census Bureau (2021)
- > 58.9% of the county's population have a Bachelor's degree or better

FEATURED TENANTS

New York Mart, The Tile Shop, Advance Auto

2024 DEMOGRAPHICS

	Population I	Avg HH Income	l <u>Households</u>
1 mile	12,079	\$159,915	4,521
3 mile	103,252	\$175,720	40,310
5 mile	317,002	\$177,364	118,685
			2024 ESRI

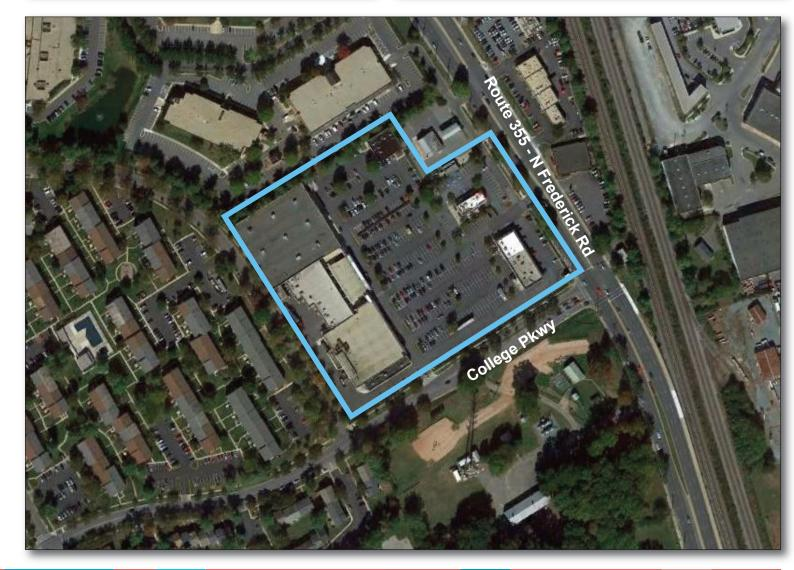


LOCATION Route 355 & College Parkway - Rockville, MD **LEASING CONTACT**

> David Paik 202.736.2804 | DPaik@combined.biz









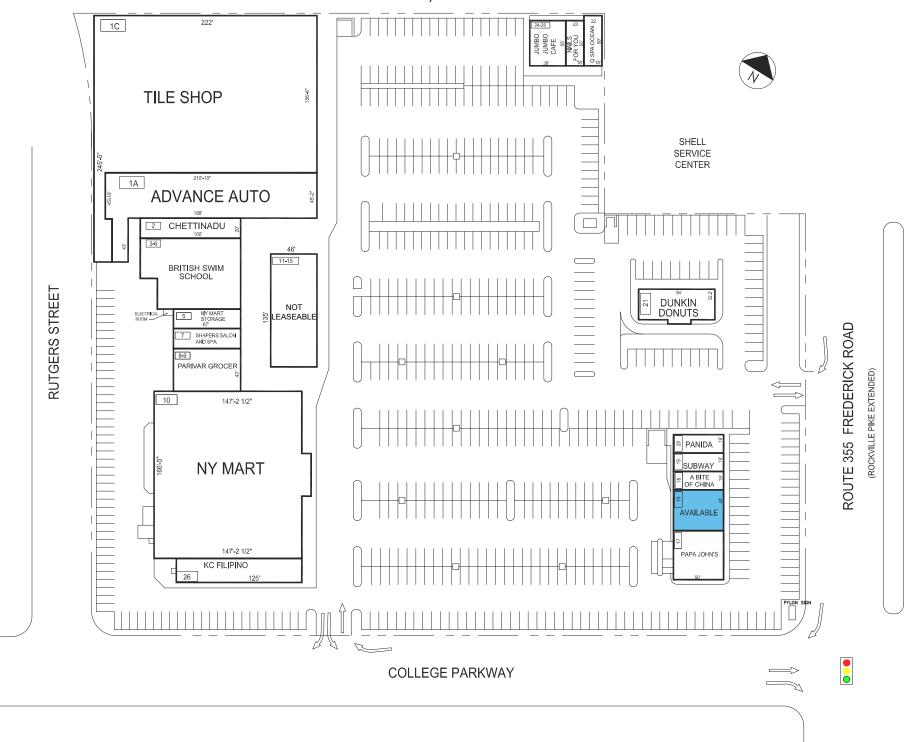
EAST COAST OFFICE WEST COAST OFFICE

9320 Wilshire Boulevard | Ste 310 | Beverly Hills, CA 90212 Office: 310.205.9616 | Fax: 310.228.2160 | www.combined.biz



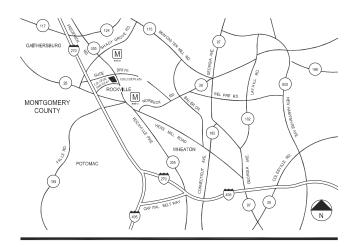
COLLEGE PLAZA

ROCKVILLE, MARYLAND





LEASING PLAN



TENANT ROSTER

A	ADVANCE AUTO	9,747 SF	16	AVAILABLE	2,000 SF
С	TILE SHOP	37,438 SF	17	PAPA JOHN'S PIZZA	2,500 SF
	CHETTINADU	2,000 SF	18	A BITE OF CHINA	950 SF
-6	BRITISH SWIM SCHOOL	6,500 SF	19	SUBWAY	950 SF
	NY MART STORAGE	1,360 SF	20	PANIDA	950 SF
	SHAPERS SALON & SPA	1,340 SF	21	DUNKIN DONUTS	2,700 SF
- 9	PARIVAR GROCER	2,848 SF	22	Q SPA OCEAN	1,260 SF
0	NY MART	26,770 SF	23	NAILS FOR YOU	845 SF
1-15	NOT LEASEABLE	5,175 SF	24-25	JUMBO JUMBO CAFE	1,970 SF
			26	KC FILIPINO	3,000 SF
			,		
			PARKI	NG PROVIDED =	
			PARK	NG REQUIRED =	
				S PER RENT ROLL =	110,343 SF
			ZONEI) =	C-2
			REV. [DATE =	SEPT 2024

COLLEGE PLAZA

COLLEGE PARKWAY & FREDERICK ROAD ROCKVILLE, MARYLAND 20853



COMBINED PROPERTIES INCORPORATED

7315 Wisconsin Ave Suite 1000 West Bethesda, MD 20814 (202) 293-4500 FAX (202) 833-3013